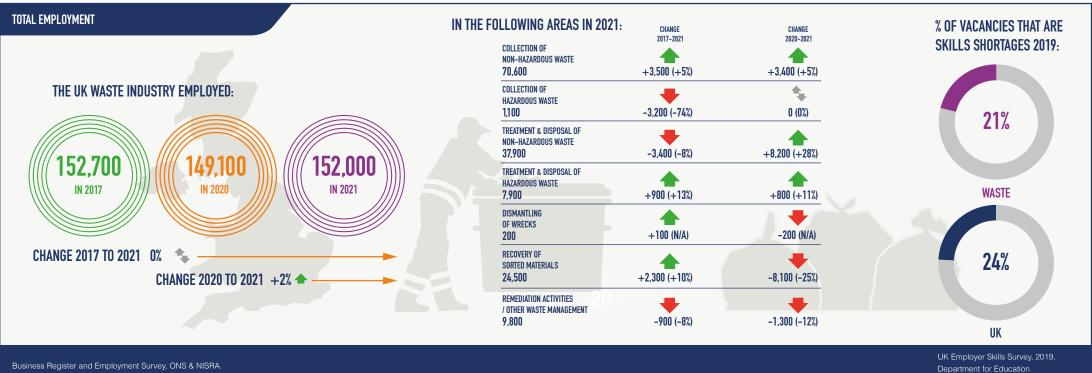
## **WASTE INDUSTRY** PROFILE

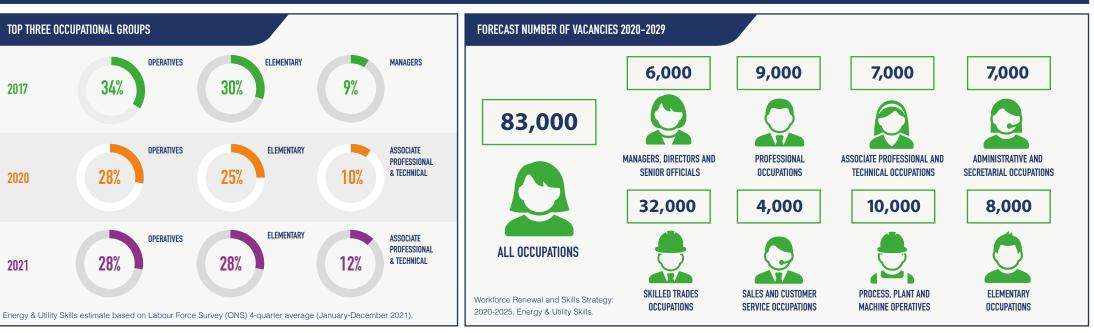
The following estimates are derived by Energy & Utility Skills utilising a range of national-level sample surveys produced by third party organisations.

As such, care should be taken when comparing data across different years as the margin of error when using these data sources at an industry level can be large.



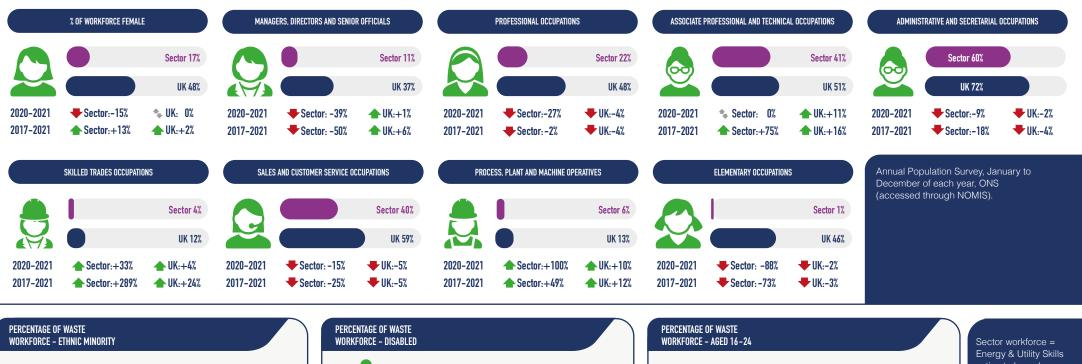








## PERCENTAGE OF WASTE INDUSTRY WORKFORCE - FEMALE









PERCENTAGE OF WASTE Workforce – Eu Nationals			
***			Sector 8%
* *			UK 7%
· ★ *	2020-2021 2017-2021	<ul> <li>Sector: 0%</li> <li>➡ Sector: -30%</li> </ul>	≉ UK: 0% ₩UK: -5%





Sector workforce = Energy & Utility Skills estimate based on Labour Force Survey (ONS) 4-quarter average (January-December 2021).

UK workforce = Annual Population Survey, January to December of each year, ONS (accessed through NOMIS).